

# Combi oven

### Convotherm mini

### Standard



Project \_\_\_\_

Item

Quantity \_\_\_\_\_

FCSI section \_\_\_\_\_

Approval \_\_\_\_\_

Date

.

.

### **6.10**

- Electric
- 6 shelves GN 1/1
- Injection/Spritzer
- Right-hinged door

### Key features

- Cooking methods: Steam, Combi-steam, Convection, Rethermalization
- Extra functions:
  - Crisp&Tasty 3 moisture-removal settings
  - $\circ$   $\;$  Reduced fan speed and auto-reverse mode
- Manual control digital tilt selector switch for easy temperature, time and core temperature settings
- ConvoClean fully automatic cleaning system (cleaning levels 1 to 4, CareStep) and Safe Cool Down function before cleaning
- Steam generated by injecting water into the cooking chamber
- Right-hinged appliance door with sure-shut function

### Standard features

- Cooking methods:
  - Steam (30-120°C) with guaranteed steam saturation
  - $\circ$   $\;$  Combi-steam (100-250 °C) with automatic moisture control
  - Convection (30-250 °C) with optimized heat transfer
  - Regenerating function

### Standard features

- Default user interface:
  - Press&Go quick selection buttons
  - Digital display
  - Regenerating function regenerates products to their peak level
  - Program list for saving your own cooking profiles
- Multi-point core temperature probe
- Robust door latch handle with sure-shut function
- Preheat and cool down function
- Flexible shelf spacing
- Vapour reduction
- RS-232 port







### **Options**

### **Accessories**

# )ES 6.10 min

## Convotherm mini

### Standard



### • 6.10

- Electric
- 6 shelves GN 1/1
- Injection/Spritzer
- - Right-hinged door

### Key features

- Cooking methods: Steam, Combi-steam, Convection, Rethermalization
- Extra functions:
  - Crisp&Tasty 3 moisture-removal settings
  - Reduced fan speed and auto-reverse mode
- Manual control digital tilt selector switch for easy temperature, time and core temperature settings
- ConvoClean fully automatic cleaning system (cleaning levels 1 to 4, CareStep) and Safe Cool Down function before cleaning
- Steam generated by injecting water into the cooking chamber
- . Right-hinged appliance door with sure-shut function

### Options

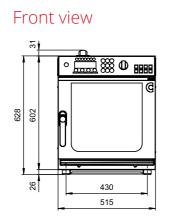
- Available with a black finish
- . Left-hinged appliance door
- ConvoClean fully automatic cleaning system can be de-selected
- mini mobil with built-in water and wastewater drawers; no fixed water supply connection required (see separate data sheet)
- Marine version
- Available in various voltages
- Safety door latch (with sure-shut function and venting position)

### Accessories

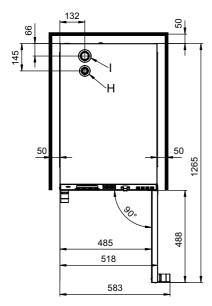
- Hand shower with infinitely variable flow adjustment .
- ConvoLink HACCP and cooking profile management PC software
- ConvoVent mini condensation hood
- . mini Condensation Hood Pro (also available with a black finish)
- . Stands in various sizes and designs
- Stacking kits (on feet or casters, with compartment for cleaning agent canister)
- Care products for the ConvoClean system fully automatic cleaning system
- Cleaning-agent drawer
- Wall holder



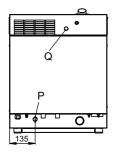
Views



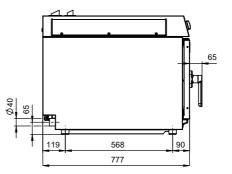
### View from above with wall clearances Connection points

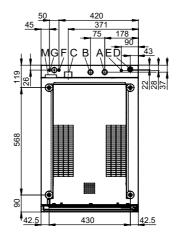


### Rear view



### Side view





- Water-supply connection (for water injection) А
- В Water-supply connection (for cleaning)
- С Drain connection DN 40
- D Electrical connection
- Е Equipotential bonding
- F Rinse-aid connection
- G Cleaning-agent connection
- Н Air vent Ø 30mm
- L Dry air intake Ø 43mm
- Safety overflow 60mmx20mm Μ
- Ρ mini Condensation Hood Pro - optional
- Q Safety thermostat reset



### Dimensions and weights

Dimensions including packaging	
Width x Height x Depth	580 x 850 x 910 mm
Weight	
Empty weight without packaging	55 kg
Weight of packaging	13 kg
Safety clearances*	
Rear	50 mm
Right	50 mm
Left (larger gap recommended for ser	vicing) 50 mm
Тор**	500 mm

\* Minimum distance from heat sources: 500 mm.

\*\* Depends on type of air ventilation system and nature of ceiling.

### Loading capacity

Max. number of food containers	
GN 1/1 depth 40 mm	6
GN 1/1 depth 65 mm	4
Plates max. Ø 26 cm,	8
Maximum loading weight	
GN 1/1, per combi oven	20 kg
GN 1/1, per shelf level	5 kg

### Electrical supply

3N~ 400V 50/60Hz (3/N/PE)	
Rated power consumption	7.1 kW
Convection power	6.8 kW @ 230V
Motor power	0.25 kW
Rated current	14.8 A
Fuse rating	16A
Recommended conductor cross-section	5G2.5
3~ 230V 50/60Hz (3/PE)	
Rated power consumption	7.1 kW
Convection power	6.8 kW @ 230V
Motor power	0.25 kW
Rated current	28.5 A
Fuse rating	35 A
Recommended conductor cross-section	4G4
3~ 200V 50/60Hz (3/PE)	
Rated power consumption	7.1 kW
Convection power	6.8 kW @ 200V
Motor power	0.25 kW
Rated current	21.1 A
Fuse rating	25 A
Recommended conductor cross-section	4G4



### Water

### Water connection

Water supply	
Shut-off device	With EA (verifiable) check valve and dirt filter
Water supply	2 x G 3/4'', Fixed connection recommended
Flow pressure, without ConvoClean system	200 - 600 kPa (2 - 6 bar)
Flow pressure, with ConvoClean system	300 - 600 kPa (3 - 6 bar)
Appliance drain	
Drain version	Fixed connection (recommended) or funnel waste trap
Туре	DN 40
Slope for drain pipe	min. 5% (3°)

### Water quality

Water-supply connection A* for water injection	
General requirements	Drinking water, typically soft water (install water treatment system if necessary)
General hardness	4 - 7 °dh / 70 - 125 ppm / 7 - 13 °TH / 5 - 9 °e
Water connection B* for cleaning	
General requirements	Drinking water, typically hard water
General hardness	4 - 20 °dh / 70 - 360 ppm / 7 - 35 °TH / 5 - 25 °e
Water-supply connections A, B*	
pH value	6.5 - 8.5
Cl <sup>-</sup> (chloride)	max. 60 mg/l
Cl <sub>2</sub> (free chlorine)	max. 0.2 mg/l
SO <sub>4</sub> <sup>2-</sup> (sulphate)	max. 150 mg/l
Fe (iron)	max. 0.1 mg/l
SiO <sub>2</sub> (silicate)	max. 13 [mg/l]
NH <sub>2</sub> Cl (monochloramine)	max. 0.2 mg/l
Temperature	max. 40 °C
Electrical conductivity	min. 20 μS/cm

\* See diagram of connection points, page 3.

### Water consumption

0 - 15 l/h	
0.5 l/min	
voClean system	
0 - 20 l/h	
10 l/min	
* Values for selecting the capacity of the water treatment system.	

\*\* Including water used for cooling the wastewater.

PLEASE NOTE: See diagram of connection points, page 3.

### **Emissions**

Dissipated heat*	
Latent heat	1330 kJ/h / 0.37 kW
Sensible heat	1450 kJ/h / 0.40 kW
Waste water temperature	max. 68 °C
Noise during operation	max. 60 dBA
Waste water temperature	max. 68 °C

\* The dissipated heat values were measured as per DIN 18873-1 "Methods for measuring the energy use of equipment for commercial kitchens — Part 1". The type and frequency of appliance usage are decisive for the specification of an air conditioning and ventilation system. These values can be higher than the values indicated for dissipated heat. Guide values can be found in the technical literature, e.g. in VDI 2052. Please consult your specialized design engineer for planning an air conditioning and ventilation system

and ventilation system.



### ACCESSORIES

DES 6.10 mini

(Please refer to the Accessories brochure for detailed information)

### Condensation hood ConvoVent mini

Electrical supply	
Rated voltage	1N~ 230V 50/60Hz
Rated power consumption	60 W
Rated current	0.26 A
Fuse rating	16 A
Dimensions excluding packaging	
Width x Height x Depth	515 x 135 x 564 mm
Weight excluding packaging	15 kg
Safety clearance above**	500 mm

\*\* Depends on type of air ventilation system and nature of ceiling.

### Condensation hood mini Pro

Electrical supply	
Rated voltage	1N~ 230V 50/60Hz
Rated power consumption	150 / 190 W
Rated current	0.7 / 0.8 A
Fuse rating	16 A
Dimensions excluding packaging	
Width x Height x Depth	520 x236 x 678 mm
Weight excluding packaging	28 kg
Safety clearance above**	500 mm
Surcey clearance above	500 mm

\*\* Depends on type of air ventilation system and nature of ceiling.

### Stacking kits

Stacking kit unit	
Permitted combinations	mini 6.10 on the bottom, mini 6.06 on top mini 6.10 on the bottom, mini 6.10 on top mini 10.10 on the bottom, mini 6.10 on top
Stacking kit unit with compa casters	rtment for cleaning agent canister, on
Permitted combinations	mini 6.10 on the bottom, mini 6.10 on top

Please observe the following points:

- This document is to be used solely for planning purposes.
- Please refer to the Installation manual for further technical data and guidance on installation and positioning.

Welbilt Deutschland GmbH Talstraße 35, 82436 Eglfing, Germany Tel: +49(0)8847 67-0 Fax: +49(0)8847 414 www.convotherm.com

